

Introduction to Phonics and Early Reading 2022-23



Welcome!

- What is phonics?
- The alphabetic code
- Blending
- Reading and books
- Reading at home
- Spelling
- Concerns about progress
- Questions and next steps









We love reading!

- Reading for pleasure
- Finding out information
- Reading the world around them
- Understanding forms and official documents
- Accessing learning

What is Phonics?

- Link between the words we say and the letters that represent each sound.
- Grapheme the written letter or groups of letters
- Phoneme the sounds that the grapheme makes.










What is Phonics?

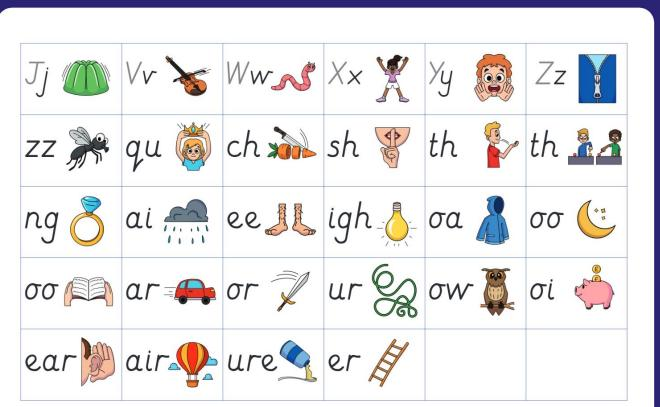








What is Phonics?



Unlocking Sound Mat Phase 3

Copyright ©2022 Unlocking Letters and Sounds

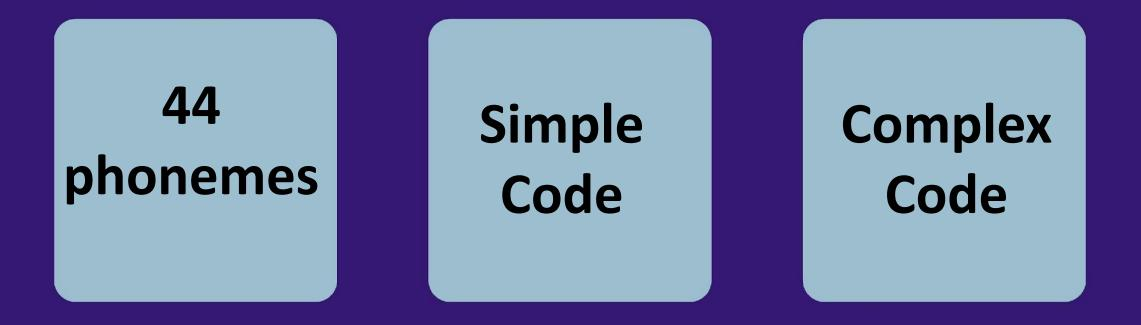






The Alphabetic Code





Enunciation

It is crucial that the phonemes are sounded out as pure sounds.

<u>https://www.unlockinglettersandsound</u> <u>s.co.uk/institute/teacher/courseview/1</u> <u>3/view</u>



Blending

• Pushing the phonemes together to make a word.



cat tree funny





Common Exception Words

the	tσ	into
nσ		gσ

Unlocking Letters & Sounds CEW Sound Mat Phase 2

Copyright ©2022 Unlocking Letters and Sounds






Reading and Books

- Children will be given books when they can blend – this will be different for every child
- Books precisely match children's phonics attainment









Reading at home

- 5 10 minutes
- Choose a time that works for you
- Be positive and celebrate successes
- Encourage them to point to the graphemes
- Encourage them to say the sounds and blend them together
- Be patient and let them try and work it out
- Read common exception words by sight.

Reading at home

- Continue to read to your child.
- Model how to read a book left to right, turning pages
- Ask questions about what has happened and characters' feelings
- Support vocabulary
- Predict what will happen next
- Make connections
- Model your love of reading!





Unlocking Letters & Sounds

Unlocking Letters and Sounds Letters & Sounds Actions, Images and Handwriting – Phase 2

- These are simple, clear actions that don't impede the child saying the sound
- The sound is only voiced once, so that the teacher can spot those children who are saying the sound slightly behind the rest of the group
- The actions also help warm up hands and fingers, ready for writing

GPC	Image	Action	Lower Case Letter Formation		Upper Case Letter Formation	
s	L	Snake – Slithering snake action with arm	Up and over, around the other way	(\sim)	Up and over, around the other way	(S)
a	R A	Arrow – Firing an arrow	Around, up, down and flick	Ċļ.	Down, down, lift and across	//// /8-
t	F.	Tap – Twisting a tap	Down and round, pencil off, across	2	Down from the top, lift and left to right across the top	² <u></u> //
p		Paint – Painting with a paintbrush	Down, up to the top, round to the middle	þ	Down and back up, around to the middle	



Spelling

• Segmenting words



• Daily writing as part of phonics lessons

Concerns about progress

- All children are different
- Discuss any concerns with teachers
- Teachers will assess your child regularly
- Interventions to support child in the specific skill they are struggling with
- Adaptations for children with SEND









Thank you!

Questions